porting SOLUTIONS SOLUTIONS

www.**alliedmachine**.com

AccuPort 432[®]

Hydraulic Port Contour Cutters







Replaceable inserts eliminate the need for constant regrinds



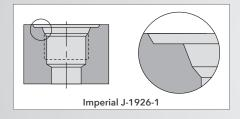
and predictable production

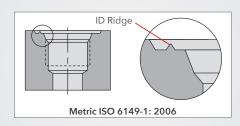


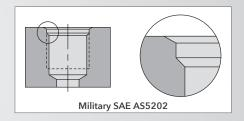
ACCUPORT 432® ONE TOOL. FOUR OPERATIONS.



- Port Size: 4 to 32
- Allows for increased performance and shorter cycle times by combining multiple operations into one tool
- Available in four industry specifications:
 - ► Imperial SAE J1926
 - ▶ Metric ISO 6149-1:2006
 - ► Military SAE AS5202
 - ▶ John Deere JDS-G173.1
- Custom ports available as special solutions







Common Industry Sectors and Components



Aerospace
Pumps
Landing Gear
Brake Cylinders
Manifolds



Agriculture
Pumps
Manifolds
Cylinders and Rams
Gear Pumps



Automotive Motor Valves Relief Valves Brake Cylinders Power Steering Pumps



Marine / Shipbuilding
Pumps
Cylinders and Rams
Motors
Manifolds



PORT KITS

- ▶ One AccuPort 432® body
- Two T-A® inserts & two port contour inserts
- One AccuThread® 856 solid carbide thread mill

Allied Machine offers expert engineering support. Whether you need a quote, a test, or an application solution, a highly skilled and trained engineer is standing by, ready to help.

www.alliedmachine.com/contactus

